
# whispir

20 JULY 2020

# Q4FY20 Activity Update

Investor Presentation



# 35.7% Growth in ARR on prior comparative period

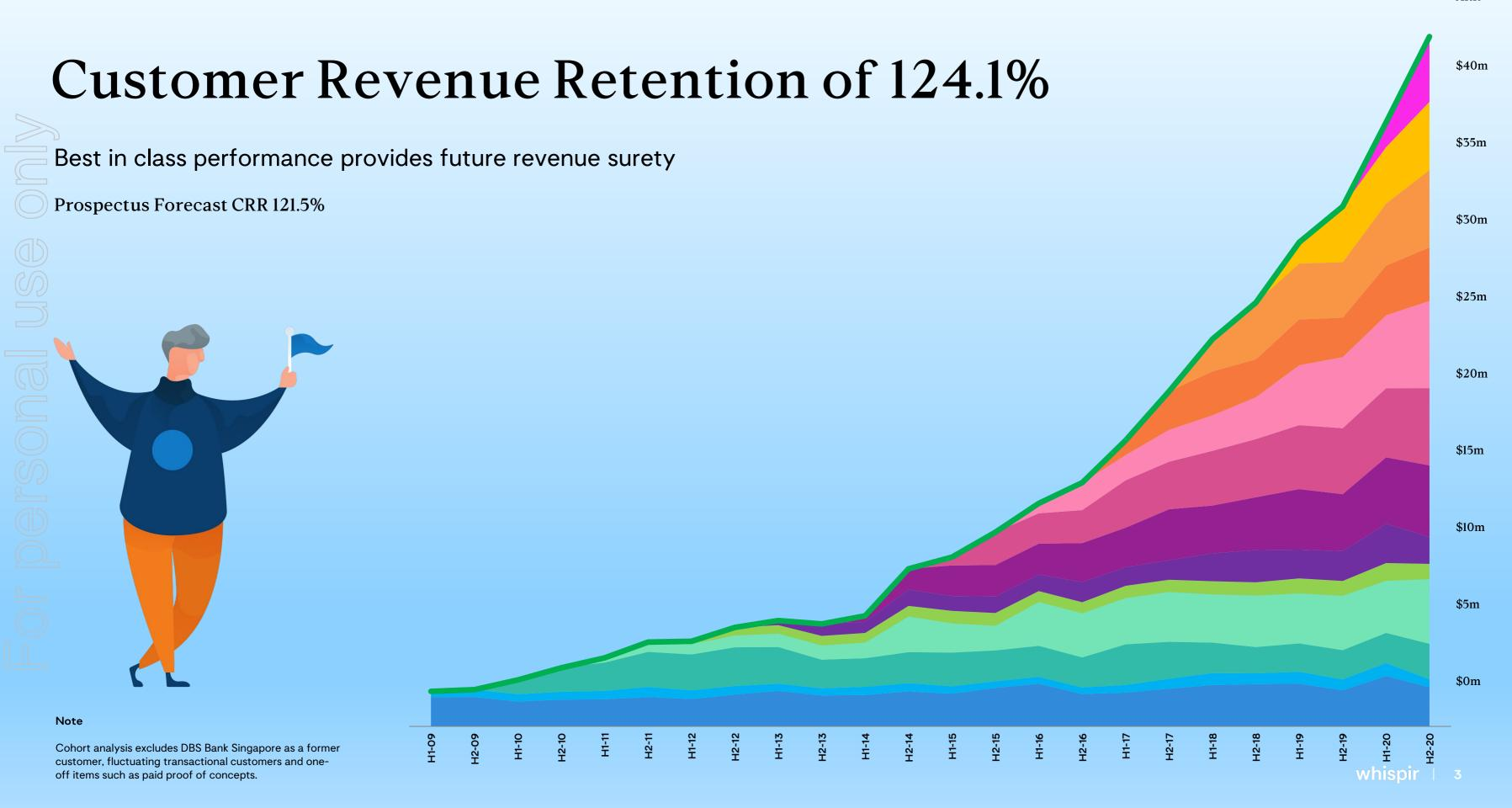
Onboarded record new customers in the quarter and increased platform utilisation by existing customer base.

Prospectus Forecast ARR \$42.0m



\$42.2m

Q4 FY20 annualised recurring revenue



# Operating cash nearing breakeven

## Strong Q4 FY20 performance

- Higher transaction volumes from existing customer base
- Maintaining strong cost management
- Record net new customers
- Well-funded to execute growth strategy



Reduced net cash outflows from operating activities to (\$0.1m), down from (\$1.4m) in Q3 FY20

\$11.3m

Customer cash receipts



Cash & equivalents balance

Prospectus Forecast \$13.9m

# Record net new customers

Increased demand for software to automate and manage COVID-19 communications and Return to Work processes.



Customers

72 net new customers in Q4 FY20

**Prospectus Forecast Customers 621** 

# Return to Work templates

Enables organisations to keep their employees, suppliers and customers safe, as they transition back to business as usual.

### **TARGETING**

- Businesses with 300+ employees
- Office environments and field-based
- Broad industry focus



## Whispir communication templates can:

- 1. Communicate a company's RTW strategy to employees
- 2. Market a company's RTW strategy to customers and suppliers
- 3. Manage a safe and staggered return of the workforce
- 4. Manage visitors on-site and keeping employees safe
- 5. Proactively manage a confirmed case onsite
- 6. Keep employees updated on latest COVID-19 updates
- 7. Remind employees about hygiene and safety guidelines

# Return to Work templates



### Customer Advisory

Market the RTW strategy to customers. Promote health and safety guidelines, let customers know how they are creating a safe operating environment for both employees and customers.



## Staff Advisory

Inform employees of the proposed RTW strategy. Give employees the opportunity to provide feedback or raise concerns.



## Supplier Advisory

Inform suppliers of the company's RTW strategy, including information about health and safety measures and guidelines.



# Health Screening Declaration

Simple and efficient method for employees to declare any sickness, if they have been in self isolation or in contact with a confirmed case/outbreak.



## Workplace Capacity Planning

Engage with employees around onsite day/time allocation, ensuring compliance with government regulations.



### Shift Availability

An easy and effective way to manage shift availability and rostering with two-way interactions with employees.



## Contactless Delivery

Enable delivery recipients to confirm they have accepted delivery from their own device.



# Instant Teleconference & Instant video

Enable customers, suppliers and colleagues to video call for free without sign ups or new apps.

Chat securely and ensure compliance and reporting with automated archiving.



### Prior to Onsite Visit Declaration

Manage visitor tracking and keep employees safe onsite. Engage with visitors around health status, social distancing and health information.



# Confirmed Case Onsite Declaration

Proactive incident management process for a confirmed case onsite.

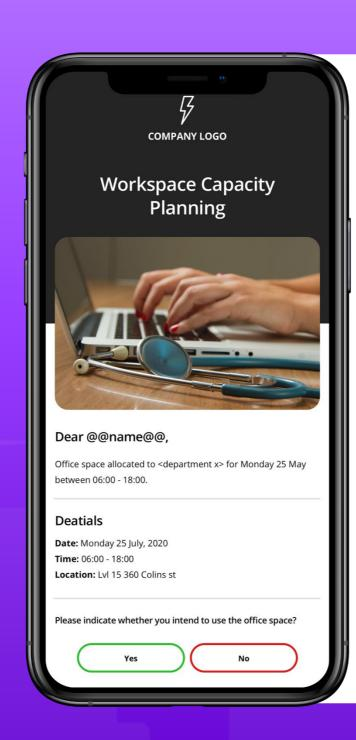


# Real time alerts & reminders

Proactively remind employees of office guidelines, social distancing, hygiene rules and inform them of new government updates.

# Benefits of Whispir's RTW solutions

- Ready-to-use
- Quickly deployed
- Easy to integrate
- No IT development
- Complimentary to existing Whispir customers
- Affordable for new customers
- Secure
- Easy to update
- Full audit trails
- Multiple delivery channels
- Complements COVID-19 templates



## **Key Messages**

- Make the health and well-being of your employees your #1 priority
- 2. Have a clear plan to protect employees, suppliers and customers as you slowly return to work
- Prepare a communication and incident management strategy to deal with any challenges
- 4. Build a long-term business continuity management plan
- Market your return to work initiatives to customers –
   offer assurance and help kick-start your business

# Platform growth drivers

- 1. Digital transformation projects
- 2. Adoption of cloud-based communication systems
- 3. Increased focus on customer experience & engagement
- 4. Data-driven customer insights & intelligence
- 5. Al & machine learning functionality
- 6. Innovation & improved productivity



# Platform development

Increased intelligence, functionality & usability

## New Product Development

- Digital direct capability
- SMB Marketplace strategy
- New reporting functionality
- o Greater customer insights
- Workflow enhancements
- Foundation of Al-driven platform intelligence

## Product Roadmap

- Conversational messaging
- Intelligent message designer
  - o Identify errors in spelling, tone
  - o Smart scheduling
- Data-driven insights into recipient preferences
- Data engineering services
- Suggested workflows

## R&D Investment

- \$2.3m\* in Q4 FY20
- \$8.8m\* YTD

\* Includes capitalised & expensed R&D



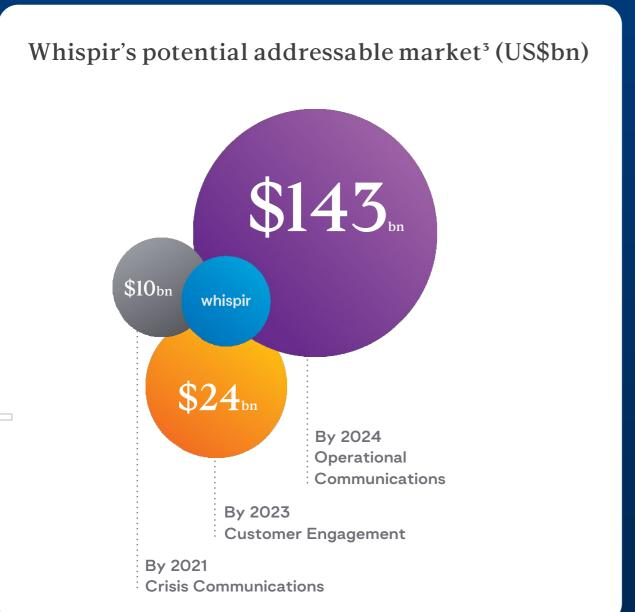
# Strong growth outlook

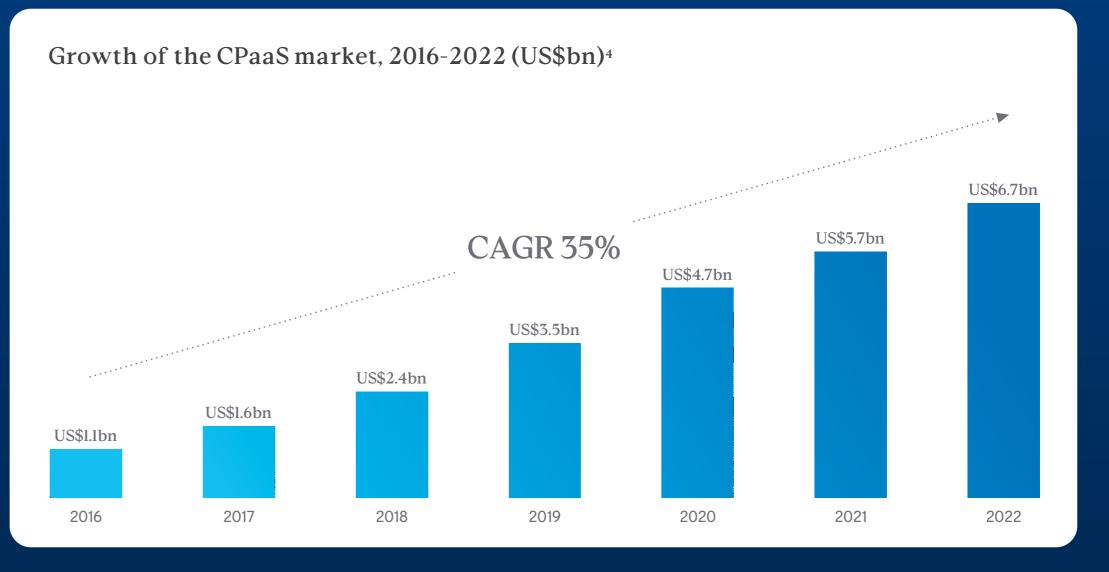


# Whispir's total global market opportunity

## Whispir's management team believe the WCaaS market in 2024 may reach US\$8bn¹

Whispir's addressable market is a subset of the Operational Communications market, the Customer Engagement market, and the Crisis Communications market: estimated to total over US\$170bn by 2024. Management believe that this addressable market can be approximated to the CPaaS<sup>2</sup> market.





#### Notes

- 1. This estimate takes into account the limited available information on the emerging WCaaS market and its growth potential; the CPaaS market not growing as predicted over the next five years; and the WCaaS market not exceeding the CPaaS market over the next five years.
- 2. Communications Platform as a Service.
- 3. Nemertes Research, Whispir Enterprise Communications Industry Analysis, January 2019.
- 4. Juniper, Communications Platforms Transforming Enterprises into Digital Innovators, 2017.

# Powerful growth strategy

Multiple levers to sustain growth & increase market penetration

- Increasing platform use with existing customer base
- 2. Acquiring new customers
- 3. Diversification of channel partners
- 4. Whispir Store, evolving to SMB marketplace
- 5. Increasing presence within three key markets ANZ, Asia and US
- 6. Increasing product offering to drive adoption



# Competitive Strengths

Moving swiftly to "strengthen the moat"

- 1. Scalable platform with on demand capacity
- 2. Integrates with existing IT systems
- 3. Low code, No Code platform
- 4. Fast development with modern tools and frameworks
- 5. Cost-effective infrastructure and service delivery
- 6. Repeatability
- 7. Reliable process automation



# Thousands of use cases

Business coordination, customer engagement, innovation & crisis communication Industry diversity provides a key point of difference and cross-selling opportunities



**Financial Services** 



**Emergency Services** 



Utilities & Infrastructure



Local Government



Federal Government



Education



IT, Telecoms & Media



Healthcare



Transport and Logistics



**Resources & Mining** 



Consumer / Media / Technology



State Government

We believe:

when organisations *engage* with people effectively value is created.

# Connect Engage Thrive

## Important notice and disclaimer –

This presentation is provided for information purposes only. The information in this presentation is in a summary form, does not purport to be complete and is not intended to be relied upon as advice to investors or other persons. The information contained in this presentation was prepared by Whispir Limited (Whispir) as of its date, and remains subject to change without notice. This presentation has been provided to you solely for the purpose of giving you background information about Whispir.

#### Forward-looking statements

This presentation may include forward-looking statements. Such statements can generally be identified by the use of words such as 'may', 'will', 'expect', 'intend', 'plan', 'estimate', 'anticipate', 'believe', 'continue', 'objectives', 'outlook', 'guidance', 'forecast' and similar expressions. Indications of plans, strategies, management objectives, sales and financial performance are also forward-looking statements.

Such statements are not guarantees of future performance, and involve known and unknown risks, uncertainties, assumptions, contingencies and other factors, many of which are outside the control of Whispir Limited (Whispir or Company). No representation is made or will be made that any forward-looking statements will be achieved or will prove to be correct. Actual results, performance, operations or achievements may vary materially from any forward-looking statements.

Circumstances may change and the contents of this presentation may become outdated as a result. Readers are cautioned not to place undue reliance on forward-looking statements and Whispir assumes no obligation to update such statements.

No representation or warranty, expressed or implied, is made as to the accuracy, reliability, adequacy or completeness of the information contained in this presentation.

#### Past performance

Past performance information given in this presentation is given for illustrative purposes only and should not be relied upon as (and is not) an indication of future performance.

#### Information is not advice or offer of securities

This presentation is not, and is not intended to constitute, financial advice, or an offer or an invitation, solicitation or recommendation to acquire or sell Whispir shares or any other financial products in any jurisdiction and is not a prospectus, product disclosure statement, disclosure document or other offering document under Australian law or any other law. This presentation also does not form the basis of any contract or commitment to sell or apply for securities in Whispir or any of its subsidiaries. It is for information purposes only.

Whispir does not warrant or represent that the information in this presentation is free from errors, omissions or misrepresentations or is suitable for your intended use. The information contained in this presentation has been prepared without taking account of any person's investment objectives, financial situation or particular needs and nothing contained in this presentation constitutes investment, legal, tax or other advice. The information provided in this presentation may not be suitable for your specific needs and should not be relied up on by you in substitution of you obtaining independent advice. Subject to any terms implied by law and which cannot be excluded, Whispir accepts no responsibility for any loss, damage, cost or expense (whether direct, or indirect, consequential, exceptional or special damages including but not limited to loss of revenue, profits, time, goodwill, data, anticipated savings, opportunity, business reputation, future reputation, production or profit, any delay costs, economic loss or damage) incurred by you as a result of any error, omission or misrepresentation in this presentation.

### Preparation of information

All financial information has been prepared and reviewed in accordance with Australian Accounting Standards. Certain financial data included in this presentation is 'non-IFRS financial information'. The Company believes that this non-IFRS financial information provides useful insight in measuring the financial performance and condition of Whispir. Readers are cautioned not to place undue reliance on any non-IFRS financial information including ratios included in this presentation.

#### Presentation of information

- Currency All amounts in this presentation are in Australian dollars unless otherwise stated.
- FY refers to the full year to 30 June.
- Rounding Amounts in this document have been rounded to the nearest \$0.1m. Any differences between this document and the accompanying financial statements are due to rounding.

#### Third party information and market data

The views expressed in this presentation contain information that has been derived from publicly available sources that have not been independently verified. No representation or warranty is made as to the accuracy, completeness or reliability of the information. This presentation should not be relied upon as a recommendation or forecast by Whispir. Market share information is based on management estimates except where explicitly identified.

#### No liability or responsibility

The information in this presentation is general in nature and is provided in summary form and is therefore does not purport to be complete.

To the maximum extent permitted by law, Whispir and each of its affiliates, directors, employees, officers, partners, agents and advisers and any other person involved in the preparation of this presentation disclaim all liability and responsibility (including without limitation, any liability arising from fault or negligence) for any direct or indirect loss or damage which may arise or be suffered through use or reliance on anything contained in, or omitted from, this presentation. Whispir accepts no responsibility or obligation to inform you of any matter arising or coming to their notice, after the date of this presentation, which may affect any matter referred to in this presentation.

This presentation should be read in conjunction with Whispir's other periodic and continuous disclosure announcements lodged with ASX.

# Glossary –

#### **Profit or loss**

- Software revenue: revenue generated from collecting contracted monthly licence and transaction fees from customers based on a contracted fee per user and cost per transaction;
- Professional services revenue: professional fees in respect of implementation, configuration, training and integration fees;
- Cost of service: the costs relating to the delivery of the software including the costs of running the data centre, wages and salaries of data centre based Whispir staff and the carrier cost in delivering transactions;
- Gross profit: total revenue less cost of services;
- EBITDA: earnings (or losses) before interest, income tax, depreciation and amortisation. Amortisation of contract acquisition costs are included within EBITDA. Management uses EBITDA to evaluate the operating performance of the business. EBITDA can be useful to help understand the cash generation potential of the business. EBITDA should not be considered as an alternative to measures of cash flow under IFRS and investors should not consider EBITDA in isolation from, or as a substitute for, an analysis of the results of Whispir's operations; and
- EBIT: earnings (or losses) before interest and income tax.

#### Cash flow

- Capitalised development: proportion of the wages and salaries of employees whose activities relate to the development of software;
- Capital expenditure: investment in property, plant and equipment including leasehold improvements and IT equipment;
- Working capital: trade and other receivables, contract acquisition costs, other current assets, less trade and other payables and income received in advance;
- Operating cash flow: EBITDA after the removal of non-cash items in EBITDA (such as share-based payments, amortisation of contract acquisition costs and net foreign exchange difference) less net interest paid and changes in working capital; and
- Free cash flow: operating cash flow less capital expenditure and IPO offer costs.

#### Financial metrics

- Gross margin: gross profit divided by revenue expressed as a percentage;
- EBITDA margin: EBITDA expressed as a percentage of total revenue;
- **EBIT margin:** EBIT expressed as a percentage of total revenue;
- Contract acquisition cost: commission costs incurred in winning new customers:
- Customer acquisition cost (CAC): expenses directly incurred in winning new customers, which includes the contract acquisition costs, divided by the total number of new customers won in the period;
- Customer revenue retention %: revenue earned from customers in a year/half year divided by the revenue from the same customer cohort in the corresponding prior year/half year. This metric is net of churned customers;
- Customer churn %: number of customers lost in the period divided by the number of opening customers in the period;
- Lifetime value of customer (LTV): ARR per customer multiplied by the gross margin for the period, divided by the customer churn in the period.
   The LTV of the customer cohort represents the LTV multiplied by the number of customers at the period end;
- Annualised recurring revenue (ARR): recurring revenue from the final month in a period (licence and transaction revenue) multiplied by 12 months; and
- Research and development % spend of revenue: The total of the research and development expenditure recorded in the statement of profit or loss (excluding amortisation) and the capitalised spend in the period divided by revenue.